

TG39A Series

TELEVISION INSTRUMENTS

MULTI TEST SIGNAL GENERATOR



General

This TG39A series of Multi Test Signal Generators is designed to support the testing requirements of eight television systems to add a new function to the TG19C series.

Over 100 kinds of test signals can be generated with the video signal section, and an SCART connector output has been added as standard equipment to the output ports of the TG19C series. In the RF signal generation section, the output level can be varied in 0.5 dB steps, and SAW filters for each TV system have been built in to improve signal accuracy. A lineup of 4 models has been prepared ranging from a model exclusively for video signals to a Teletext-compliant model, to provide the optimum support for the development, design, production and testing of devices such as TVs, DVD recorders and TV tuners for any country in the world.

Specifications

Selection guide

Model name Output signal	TG39AV	TG39AA	TG39AB	TG39AC
Video signal	А	Α	А	Α
RF signal	N/A	Α	А	Α
Sound MPX signal	N/A	N/A	А	Α
Teletext	N/A	N/A	N/A	А

A : Available N/A : Not available

Features

- Support the testing requirements of eight television systems - NTSC, NTSC-50, NTSC-4.43 MHz, PAL, PAL-60, PAL-M, PAL-N, SECAM.
- Equipped with SCART connector output (for European systems).
- A WSS (Wide Screen Signalling) signal can be superimposed. The information in the 14 bits can be set individually.
- The Monoscope pattern signal has the 4:3 and 16:9 aspect ratios
- Equipped with a Combination function. This allows signal output by combining multiple patterns.
- As for sound signals, the built-in oscillator can modulate a 400 Hz, 1 kHz or 3 kHz sine wave signal (TG39AA/AB/AC).
- Since the vision carrier and sound carrier have an inverting function, this equipment can be used for the French LOW channel (TG39AA/AB/AC).
- The channel characters of RF signal can be superimposed (TG39AA/AB/AC).
- ●One audio signal input is equipped. So, the TG39A series can be connected with an external audio signal generator, ShibaSoku's TA35C or AS953B (TG39AA/AB/AC).
- Since input and output of sound IF signals is possible, signals from ShibaSoku's 2-carrier system and NICAM system (TA03D/TA05C) can be superimposed on the RF signal from this equipment (TG39AA/AB/AC).
- Sound MPX functions corresponding to various nations can be equipped (TG39AB/AC).
- The TG39A Series Multi Test Signal Generators also includes models equipped with the Teletext and Closed Caption functions (TG39AC).
- The memory function can store up to 256 signal combinations, and the auto switching mode can automatically switch between memorized signals at intervals of between 1 second and 3,600 seconds.
- The RS232C remote interface is equipped standard. As an option, GP-IB Unit can be built-in.



Specifications

Specifications

Output signal	Specifications		
VBS output signal	Front: 1 output, Rear: 2 outputs		
VBS output signal level	Front :1 Vp-p (0 to 150% variable) 75 Ω , Rear:1 Vp-p 75 Ω		
GBR/Y Cb Cr output signal	Rear: 1 output each (switchable)		
	NTSC (STD, 4.43): 1 Vp-p (0.714+0.286 Vp-p)		
GBR/Y Cb Cr output signal level	PAL (STD, 60, M, N), NTSC-50: 1 Vp-p (0.7+0.3 Vp-p)		
S-VHS output signal	Rear 1 output		
S-VHS output signal level	NTSC (STD, 4.43): 1 Vp-p (0.714+0.286 Vp-p)		
Y+S signal	PAL (STD, 60, M, N), NTSC-50, SECAM: 1 Vp-p (0.7+0.3 Vp-p)		
S-VHS output signal level	NTSC (STD, 4.43): 0.681 Vp-p (cyan signal)		
C signal	PAL (STD, 60, M, N), NTSC-50: 0.664 Vp-p (cyan signal)		
HS, VS, C.SYNC output signal	Rear: 1 output each 1.5 Vp-p or higher (75 Ω terminated)		
RF output signal frequency	30 to 950 MHz (in steps of 50 kHz)		
RF output signal level	29 to 109 dB $\mu/75\Omega$ (in steps of 0.5 dB)		
RF output signal characteristic	Spurious -40 dB or lower, DG/DP: 3%/3 degrees		
RF output signal P/S ratio	-30 to 0 dB (in steps of 0.5 dB)		
Video modulation	0 to 100% (in steps of 0.5%)		
Audio modulation	0 to 100 kHz (in steps of 0.5 kHz)		

Sound MPX signal

Two-carrier system

TV SYSTEM	NTSC-M	PAL-B、G	SECAM-D、K PAL-D、K
Country	KOREA	GERMAN	CZE
First sound carrier frequency	carrier frequency 4.5 MHz 5		6.5 MHz
Second sound carrier frequency 4.724213 MHz		5.7421875 MHz	6.2578125 MHz
First sound carrier level -13 dB		-13 dB	-13 dB
Second sound carrier level	-20 dB	-20 dB	-20 dB

NICAM system

TV SYSTEM	PAL-B、G / D、K SECAM-L	PAL-I
	SCANDINAVIA	
Country	CHINA	U.K.
	FRANCE	
Sound carrier frequency	5.85 MHz	6.552 MHz
First sound carrier level	-13 dB (SCA, CHN)	-10 dB
	-10 dB (FRA)	-10 db
Second sound carrier level	-20 dB (SCA)	
	-25 dB (CHN)	-20 dB
	-27 dB (FRA)	

BTSC/FM-FM system

TV SYSTEM	NTSC-M	PAL-M	NTSC-M
Country	USA	BRAZIL	JAPAN
Sound carrier frequency 4.5 MHz		4.5 MHz	4.5 MHz
Sound carrier level	-10 dB	-10 dB	-6 dB



Specifications

Teletext, Closed caption (TG39AC)

	FLOF/TOP	VBI	СС
TV system	PAL-B, G, D, H, I	NTSC-M	NTSC-M
Superimposition line	20Н, 21Н, 333Н, 334Н	16H, 279H	21H, 284H (XDS is added)
Number of pictures	21 pages each	9 pages	_
PDC	4 patterns	_	_
VPS	4 patterns		_

Standard video signals

Signal select	Aspect ratio	Types of signals	W/B	СОМВІ	Remarks
CIRCLE	4:3/16:9	1	А	N/A	All patterns can be superimposed.
MARKER	4:3/16:9	1	А	N/A	All patterns can be superimposed.
DOT	4:3/16:9	1	А	N/A	All patterns can be superimposed.
CROSS	4:3/16:9	1	А	N/A	All patterns can be superimposed.
COLORBAR	4:3	8	N/A	А	
CHECKER	4:3/16:9	4	N/A	А	
RESOLUTION	4:3	4	N/A	А	
WHITE	4:3	12	N/A	А	
PURITY	4:3	9	N/A	А	
STAIR	4:3	12	N/A	А	
RAMP	4:3	2	N/A	А	
CROSS	4:3/16:9	10	N/A	А	
PATTERN	4:3	15	N/A	N/A	
HLINE	4:3	6	N/A	N/A	
WINDOW	4:3	16	N/A	N/A	
MONOSCOPE	4:3/16:9	2	N/A	N/A	
COMBINATION	4:3/16:9	1	N/A	N/A	

W/B : White/Black inversion

COMBI: Signal where COMBINATION pattern is possible

A : Available N/A : Not available

Option

Model name	Items or Content	
TG39AA001	GP-IB unit	
TG39AA010	Special pattern (composite color pattern)	
TG39AA011	Natural picture (Dining table)	
TG39AA012	Natural picture (Stationery)	
TG39AA013	Natural picture (Toys)	
TG39AA014	Natural picture (Presidential residence)	
TG39AA015	Natural picture (Lobster and fruits)	
TG39AA016	Natural picture (Chestnuts)	
TG39AA017	Natural picture (New year's gift)	
TG39AA018	CZP (525 systems: 4.2 MHz max/625 systems: 4.8 MHz max)	
TG39AA019	VSWEEP (525 systems: 4.2 MHz max/625 systems: 4.8 MHz max)	
TG39AA020	Natural picture (Skin color chart)	
TG39AA021	RETMA pattern	
TG39AA022	Multi pattern (composite color pattern)	

[NOTE] Factory installation required.



Specifications

General specifications

Memory backup time longer than 1,000 hours

Operating temperature range

0 to 40 degrees C

Relative humidity 25% to 90% RH (no dew condensation) Power supply AC 90 to 130/180 to 250 V, 50/60 Hz

Power consumption

TG39AV Max. 100 VA TG39AA Max. 160 VA TG39AB Max. 180 VA TG39AC Max. 180 VA


Dimensions $426(W) \times 149(H) \times 360(D) \text{ mm}$

Weight

TG39AV Approx. 10 kg
TG39AA Approx. 11 kg
TG39AB Approx. 11 kg
TG39AC Approx. 11 kg

Accessories AC power cable 1

3P-2P conversion connector 1 Instruction manual 1



Examples of video signals



Monoscope Pattern 4:3



Monoscope Pattern 16:9



Circle 4:3



Circle 16:9




Full Colorbar



8 Colorbar



Horizontal Colorbar



Marker



Dot



Checker2



Multi Burst



Hsween







Stair5




Vstair10



Cross Hatch




Cross Hatch BK



Apl




Pluge



Window Pattern



Line&Window



Line Window



Special Pattern TG39AA010



Dining Table TG39AA011



Stationery TG39AA012



Toys TG39AA013



Presidential Residence TG39AA014



Lobster and Fruits TG39AA015



Chestnuts TG39AA016



New Year's Gift TG39AA017



CZP TG39AA018



Vsweep TG39AA019



Skin Color Chart



Retma Pattern (NTSC) TG39AA021



Retma Pattern (PAL) TG39AA021



Multi Pattern (NTSC) TG39AA022



Multi Pattern (PAL) TG39AA022