

## CS150 Potentiostat/Galvanostat contains a fastdigital function generator,

high-speed data acquisition circuitry, a potentiostat and a galvanostat. With high performance in stability and accuracy with advanced hardware and well-functioned software, it is a comprehensive research platform for corrosion, batteries, electrochemical analysis, sensor, life science and environmental chemistry etc.Model CS150 is a cost-effective and basic model for you. With basic methods such as potentiostatic (I-T), CV, LSV, Potentiodynamic(Tafel plot), GCD, it's suitable for various applications such as pitting corrosion measurement of surgical implants of medicine field, the carbon dioxide reduction, the electro-catalysis, battery charge and discharge tests, etc.



## **Applications**

- Reaction mechanism of Electrosynthesis, electrodeposition (electroplating), anodic oxidation
- Electrochemical analysis and sensor;
- Corrosion study of metals in water, concrete and soil etc;
- Fast evaluation of corrosion inhibitor, water stabilizer, coating and cathodic protection efficiency.
- New energy materials (Li-ion battery, solar cell, fuel cell, supercapacitors), advanced functional materials, photoelectronic materials

# Standard supply list for potentiostat Model CS150

Instrument host CS150\*1

CS studio software(Testing & data analysis)\*1

Power cable\*1

USB cable \*1

Electrode cable \*2

Dummy cell\*1

\*\*If you need electrodes and cells, please kindly contact us for purchase.

### Service

- 1. Warranty period: 5 years
- 2. Provide installation guidance and manual, software installation video.
- 3. Lifetime free software upgrading and technical service



#### 4. Provide repair service for free

# Specifications

Specifications	
Support 2-, 3- or 4-electrode system	Potential and current range: Automatic
Potential control range: ±10V	Current control range: ±2A
Potential control accuracy: 0.1%×full range±1mV	Current control accuracy: 0.1%×full range
Potential resolution: 10μV (>100Hz),3μV (<10Hz)	Current sensitivity:1pA
Rise time: <1µS (<10mA), <10µS (<2A)	Reference electrode input impedance:10 <sup>12</sup> Ω  20pF
Current range: 2nA~2A, 10 ranges	Compliance voltage: ±21V
Maximum current output: 2A	CV and LSV scan rate: 0.001mV~10,000V/s
CA and CC pulse width: 0.0001~65,000s	Current increment during scan: 1mA@1A/ms
Potential increment during scan: 0.076mV@1V/ms	SWV frequency: 0.001~100 kHz
DPV and NPV pulse width: 0.0001~1000s	AD data acquisition:16bit@1 MHz,20bit@1 kHz
DA Resolution:16bit, setup time:1µs	Minimum potential increment in CV: 0.075mV
IMP frequency: 10μHz~1MHz	Low-pass filters: covering 8-decade
Operating System: Windows 2000/NT/XP/ 7/8/10	Interface: USB 2.0
Weight / Measurements: 6.5kg, 36.5 x 30.5 x16 cm	

# Software /Techniques of model CS150 potentiostat

## Stable polarization

- Open Circuit Potential (OCP)
- Potentiostatic (I-T curve)
- Galvanostatic
- Potentiodynamic (Tafel plot)
- Galvanodynamic (DGP)
- Sweep-Step Functions (SSF)

#### **Transient Polarization**

- Multi Potential Steps
- Multi Current Steps
- Potential Stair-Step (VSTEP)
- Galvanic Stair-Step (ISTEP)

#### **Chrono Method**

- Chronopotentiometry (CP)
- Chronoamperametry (CA)
- Chronocaulometry (CC)

#### Voltammetry

- Linear Sweep Voltammetry (LSV)
- Cylic Voltammetry (CV)

#### Corrosion measurements



- Cyclic polarization curve (CPP)
- Linear polarization curve (LPR)
- Electrochemical Potentiokinetic Reactivation (EPR)
- Electrochemical Noise (EN)
- Zero resistance Ammeter (ZRA)

#### Charging/ Discharging

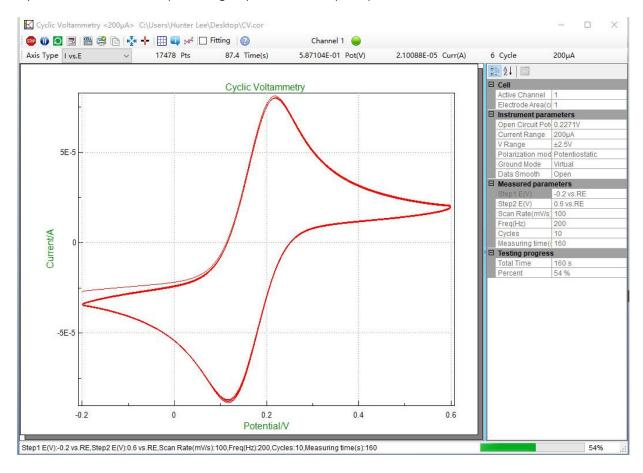
- Battery Charge and Discharge
- Galvanostatic Charge and Discharge (GCD)
- Potentiostatic Charging and Discharging
- Potentiostatic Intermittent Titration Technique
- Galvanostatic Intermittent Titration Technique

#### Misc. Techniques

- Data Logger
- Electrochemical Stripping/ Deposition
- Bulk Eletrolysis with Coulometry (BE)
- Rs Measurement

## SOFTWARE FEATURES

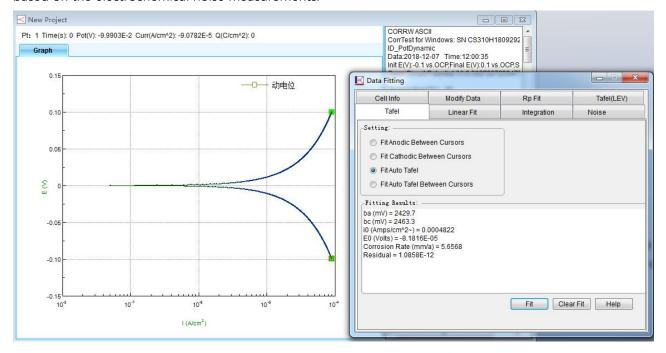
CS studio software provides users a versatile smoothing/differential/ integration kit, which can complete the calculation of peak height, peak area and peak potential of CV curves.



CS studio also provides powerful non-linear fitting on Butler-Volmer equation of polarization curve. It



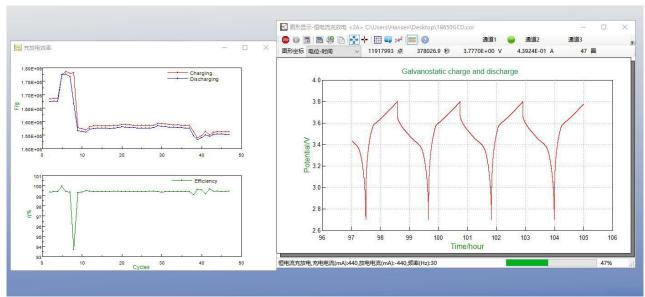
can calculate Tafel slope, corrosion current density, limitation current, polarization resistance, corrosion rate. It can also calculate the power spectrum density, noise resistance and noise spectrum resistance based on the electrochemical noise measurements.



CS Studio software can achieve real time saving of the measuring data. The data can be automatically saved even in case of sudden power off.

CS studio kit has a built-in versatile timing policy for combined measurements, which can facilitate the automation of experiments and save time.

Battery analysis: charge & discharge efficiency, capacity, specific capacitance, charge & discharge energy etc.

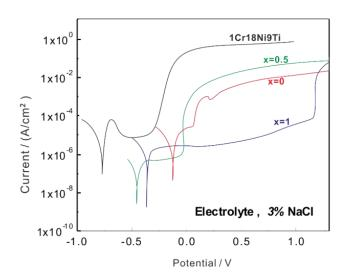


## TECHNICAL ADVANTAGES

#### 1. Polarization curve



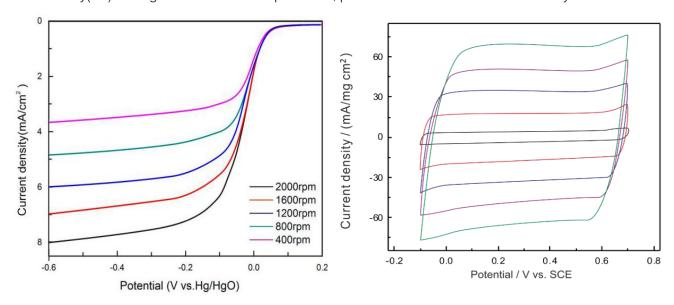
It can complete linear polarization curve and Tafel plot measurements. The user can set the anodic reversal current (passivation film breakdown current) of the cyclic polarization curve to determine material's pitting potential and protection potential and evaluate the its susceptibility to intergranular corrosion. The software employs non-linear fitting to analyze polarization curve, and can make fast evaluation of material's anti-corrosion ability and inhibitors.



Polarization curve of Ti-based amorphous alloy &stainless steel in 3%NaCl solution

#### 2. Voltammetry

It can do the following electroanalysis methods: Linear Sweep Voltammetry(LSV), Cyclic Voltammetry(CV). It integrates calculation of peak area, peak current and standard curve analysis.



LSV curve: mesoporous carbon material in 0.1M KOH

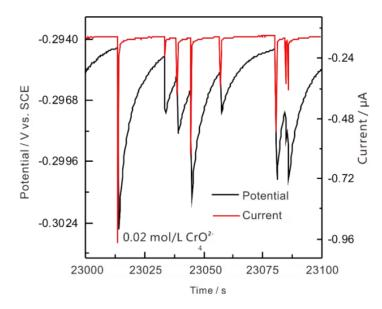
CV curves of PPysupercapacitor in 0.5 mol/L H<sub>2</sub>SO<sub>4</sub>

#### 3. Electrochemical Noise

With high-resistance follower and zero-resistance ammeter, it measures the natural



potential/currentfluctuations in corrosion system. It can be used to study pitting corrosion, galvanic corrosion, crevice corrosion, and stress corrosion cracking etc. Through noise spectrum, we can evaluate the inducement, growth and death of metastable pitting and crack. Based on calculation of noise resistance and pitting index, it can complete localized corrosion monitoring.



Electrochemical noise of low-carbon steel in 0.05mol/L Cl<sup>-</sup>+0.1mol/L NaHCO<sub>3</sub>

### 4. Full floating measurement

CS150 workstation uses full-floating working electrode. It can be used for autoclave electrochemical measurements, on-line corrosion monitoring of metallic components under the ground (rebar in concrete, etc.)