



High Voltage DC Relay

SEC150

Feature

- •150 amps continuous carry, 1500 amps interrupte under extreme condition.
- •Hermetically sealed with hydrogen gas, the arc is not exposed. Be able to use in explosive & harsh environments without oxidation or contamination of contacts.Contacts' part meet IP42 protection degree.
- •Not position sensitive- can be mounted in any position for ease of installation.
- •RoHS compliant.

Contact Data

ltem		Information		
Contact arrangement		Power Contact:1 Form A Auxiliary Contact:1 Form A		
Current rating		150A		
Auxiliary road		2A 30VDC/3A 125VAC		
Contact resistance		≤1.5mΩ (@6V 20A)		
Min.Switching load		12VDC 1A		
Max. Switching voltage		1000VDC		
Max. Breaking current		1500A (320VDC, 1 cycle)		
Max. Switching power		150KW		
Electrical life ⁽¹⁾		500V type	750V type	
	Resistive load	500VDC,150A 3000cycles	750VDC,150A 1000cycles	
		500VDC,-150A 1500 cycles	750VDC,-150A 500cycles	
	Capacitive load	2.5×10⁴cycles 22.5VDC,τ=1ms inrush 400A steady 150A	2.5×10⁴cycles 37.5VDC,τ=1ms inrush 400A steady 150A	
Load current capacity ⁽²⁾		150A: continuity		
		180A: 2h		
		300A: 10min		
		600A: 2min		
		900A: 30s		
		1500A: 0.6s		

NOTES:

- (1) Ambient temperature:23℃, L/R≤1ms.
- (2) Ambient temperature:23°C, 50mm² conductor.
- (3) Other types of rated voltage, please contact us.

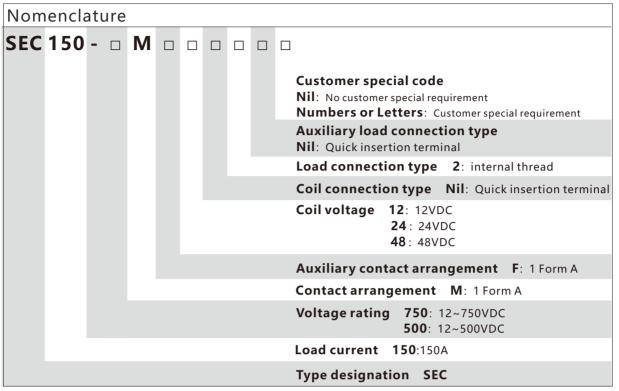
Parameters Table

	ltem	Information		
Mechanical life		5×10⁵ cycles		
Insulation resistance		1000MΩ(500VDC)		
Dielectric	Between open contacts	3000VAC 1min 10mA		
strength	Between contact and coil	4000VAC 1min 10mA		
Operate time (at rated coil voltage)		≤30ms		
	ease time l coil voltage)	≤10ms		
Shock resistance	Functional	196m/s ² (20G)		
	Destructive	490m/s ² (50G)		
Vibration resistance		10Hz~500Hz 49m/s ² (5G)		
Ambient temperature		-40℃~85℃		
Ambie	nt humidity	5%~95% RH		
V	Veight	Approx.285g		
Externa	al dimension	68mm×50.6mm×60.1mm		

Coil Data $^{\scriptscriptstyle (3)}$

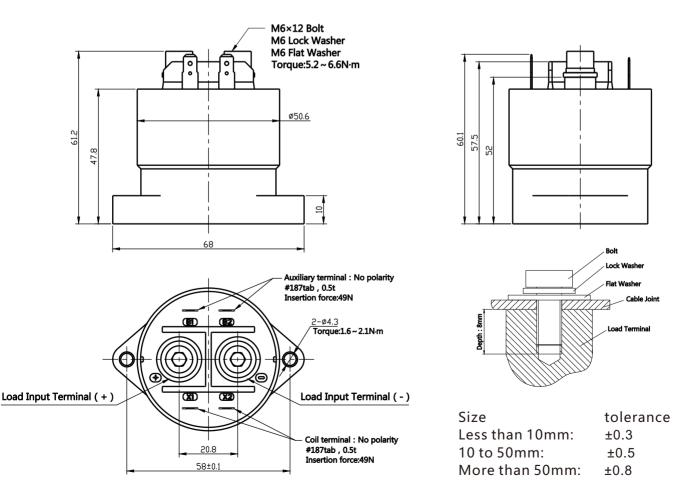
Rated voltage (VDC)	12	24	48
Operation voltage (VDC)	12	24	48
Max. voltage (VDC)	16	32	64
Pick-up voltage (VDC)	≤9	≤18	≤36
Drop-out voltage (VDC)	≥1.0	≥2.0	≥4.0
Coil resistance(±10%)(Ω)	24	96	384
Operating power (inrush, W)	6	6	6
Operating power (stable, W)	6	6	6

Ordering Information



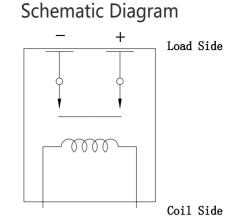
Packing quantity:1pcs inner carton, 20pcs outer carton

Outline Dimensions



Installation Size Chart





NOTES

NOTE: The contacts are polarized

Mounting Attention

- 1. When installing the relay, always use washers to prevent the screws from loosening.
- 2.Tighten each screw within the rated range given in the outline dimensions. Exceeding the maximum torque may result in breakage.
- 3.Avoid mounting the relay in strong magnetic fields (near a transformer or magnet) or close to an object that radiates heat.

•Electrical Life Attention

- 1. This relay is a DC high-voltage switch. In its final breakdown mode, it may lose the ability to provide the proper cut-off. Therefore, do not exceed the indicated switching capacity and life.
- 2.Please treat the relay as a product with limited life and replace it when necessary.
- 3.The contacts of the relay are polarized. Please follow instructions in the connection schematic when connecting the contacts.
- 4.Be careful that foreign matter and oils and fats kind, don't stick to the main terminal parts because it is likely to cause terminal parts to give off unusual heat. Also, please use the following specifications of conductor.
 - 10A Min. 2mm² nominal cross-sectional area
 - 20A Min. 3mm² nominal cross-sectional area
 - 40A Min. 10mm² nominal cross-sectional area
 - 60A Min. 15mm² nominal cross-sectional area
 - 100A Min. 35mm² nominal cross-sectional area
 - 150A Min. 45mm² nominal cross-sectional area
 - 200A Min. 60mm² nominal cross-sectional area
 - 250A Min. 80mm² nominal cross-sectional area
 - 300A Min. 100mm² nominal cross-sectional area

Coil Attention

- 1.Please note that when using a diode, the switching speed may decrease and cause a reduction in cut-off performance, we recommend installing a surge protector varistor.
- 2.The pick-up voltage and drop-out voltage will change with ambient temperature, please use rated voltage to make sure the relay operate reliable. Don' t exceed maximum coil voltage.
- 3.The 250A and 300A types have built-in dedicated drive circuit, please drive the coil with a quick startup (Built-in one-shot pulse generator circuit).
- 4.After the ON signal enters the 250A and 300A types, automatic coil current switching occurs after approximately 0.1 seconds.Do not repeatedly turn it OFF within that 0.1 seconds interval, as doing so may damage the relay.

Disclaimer:

This datasheet is the customers' reference. All the specification are subject to change without notice. We could not evaluate all the performance and parameters for every possible application. Thus the users should be in a right position to choose the suitable product for their own application. If there is any query, please contact Sanyou for technical service. However it is the users' responsibility to determine which product should be used only. SANYOU CORPORATION LIMITED. All rights reserved by Sanyou.